Port of Tauranga Ltd Annual Meeting

28 October 2022







Senior Management Team



Leonard Sampson Chief Executive



Simon Kebbell Chief Financial Officer



Melanie Dyer GM Corporate Services





Rochelle Lockley GM Communications



Pat Kirk GM Health and Safety





Dan KneeboneBlair HamillGM Property and InfrastructureGM Commercial



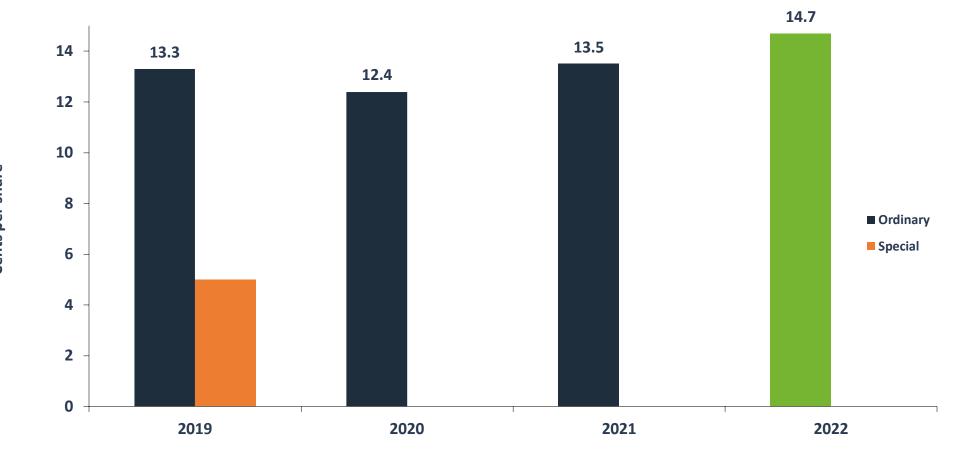
Group Net Profit After Tax up 8.7%

For the year ended 30 June 2022





Ordinary Dividends For the year ended 30 June 2022



Cents per share







Critical New Zealand Infrastructure


- July 2022 Environment Court hearing date delayed to March 2023
- Current container capacity 1.4M TEU, current volume 1.25M TEU
- 2-year construction period & 2.5 years capacity left:





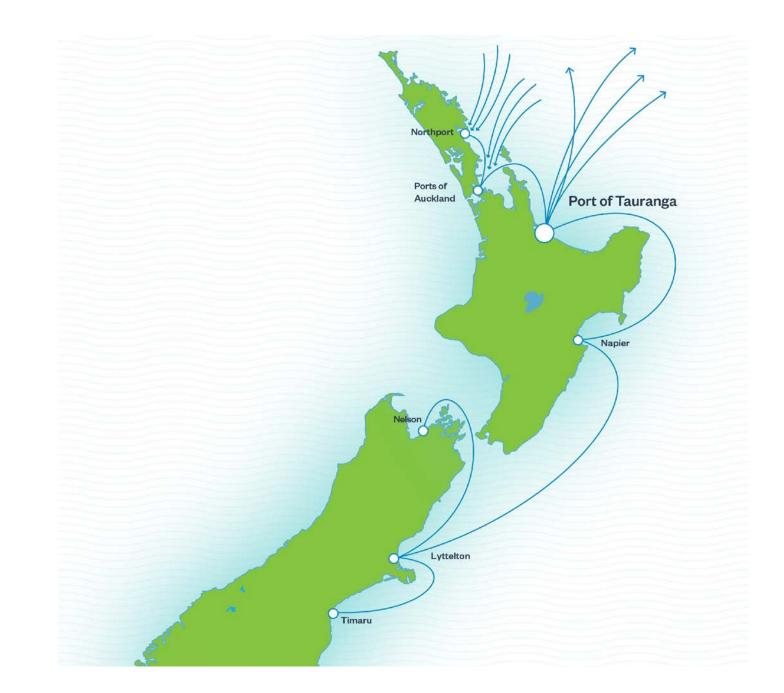
Artist's impresssion of automation buildout with new berth

PORT OF










PORT OF TAURANGA




Dean Bracewell

Director











Leonard Sampson

Chief Executive





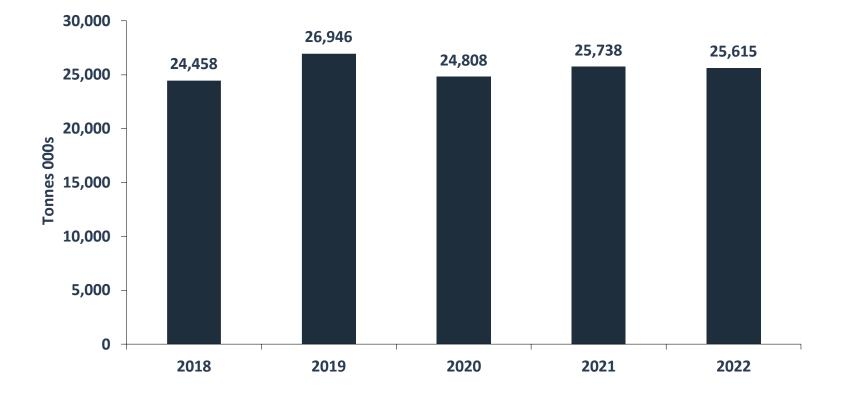






Total Trade down 0.5%

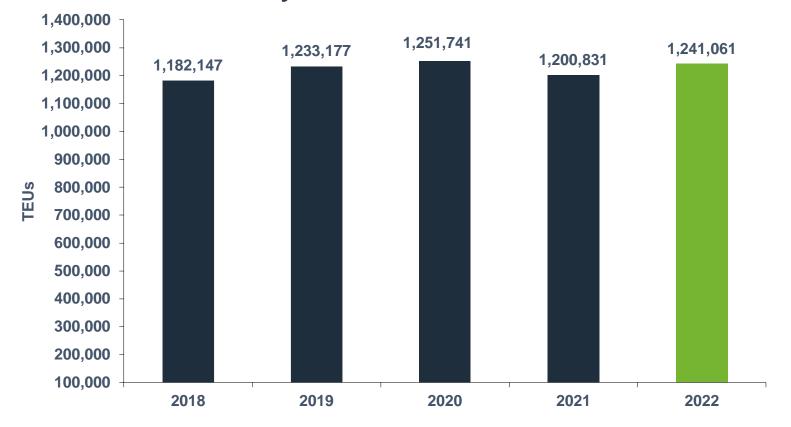
For the year ended 30 June 2022





Container Volumes up 3.4%

For the year ended 30 June 2022



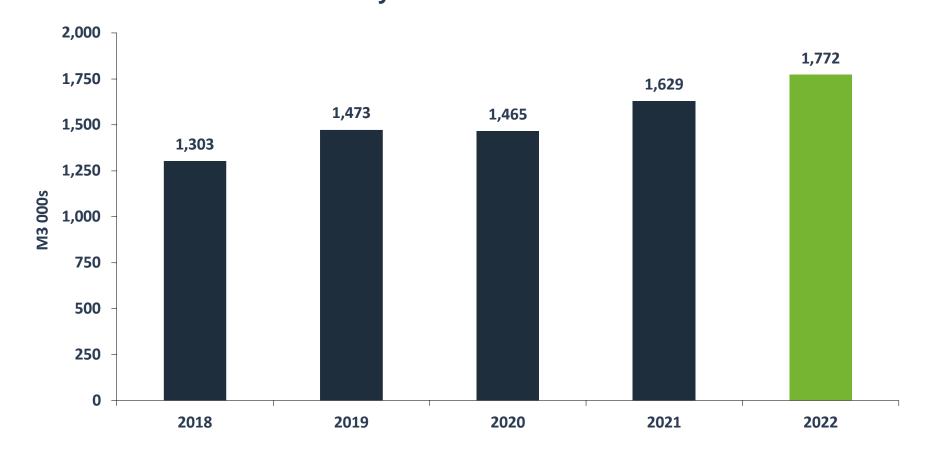


Log Exports down 4.4% For the year ended 30 June 2022

8,000 7,063 7,000 6,339 6,276 6,058 6,000 5,544 5,000 **JAS 000s** 4,000 3,000 2,000 1,000 0 2018 2019 2021 2022 2020



Direct Kiwifruit Exports up 8.8% For the year ended 30 June 2022







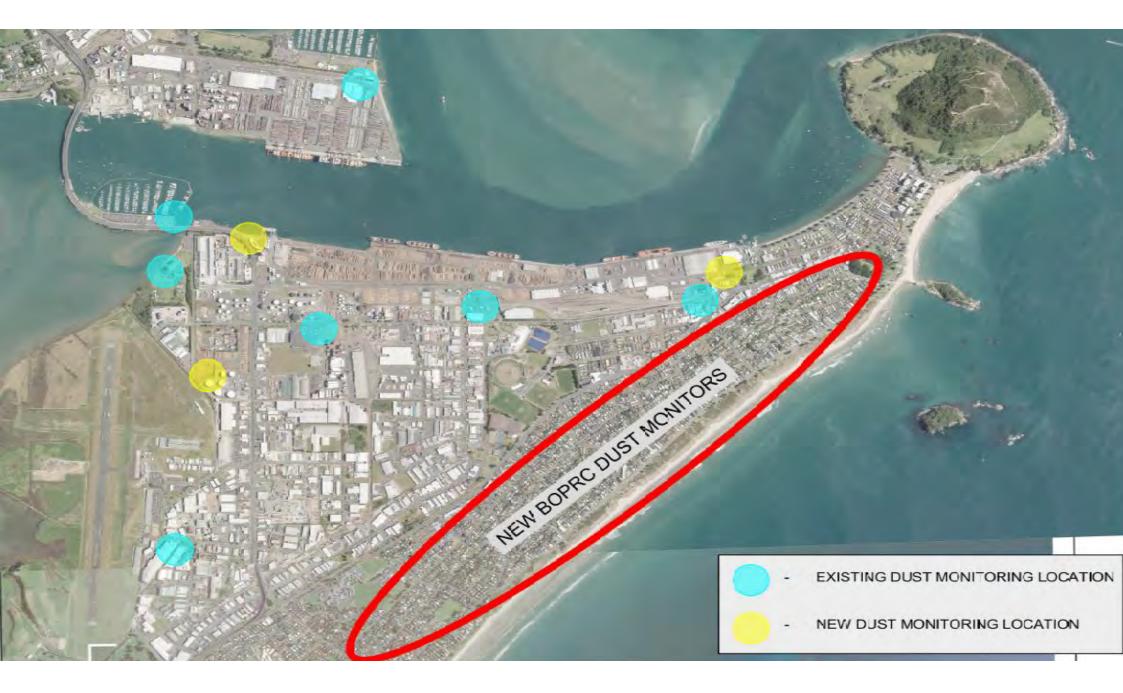














Harbour Water and Sediment Quality

All mean values meets high conservation value guideline for heavy metal toxicants.

All mean values meets slightlymoderately disturbed systems guideline for heavy metal toxicants.

All mean values meets highly disturbed system guideline for heavy metal toxicants.

All mean values meets very highly disturbed system guideline for heavy metal toxicants.



Sediment quality sample site.



PORT OF



Water quality sampling site.

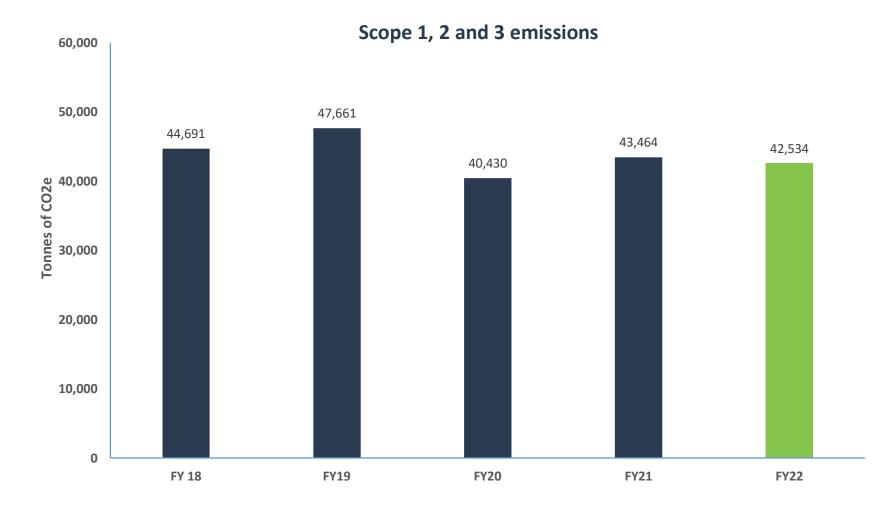


*Guidelines relate to ANZECC 2000 trigger values for toxicants table 3.4.1 Technical data available, all water guality samples taken during rainfall events





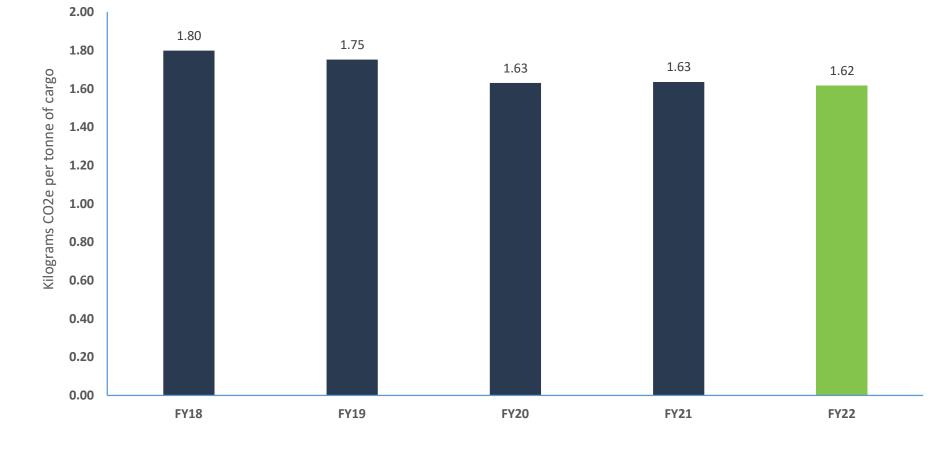
Greenhouse Gas Emissions





Greenhouse Gas Emissions

Kilograms of CO2e per tonne of cargo



PORT OF TAURANGA

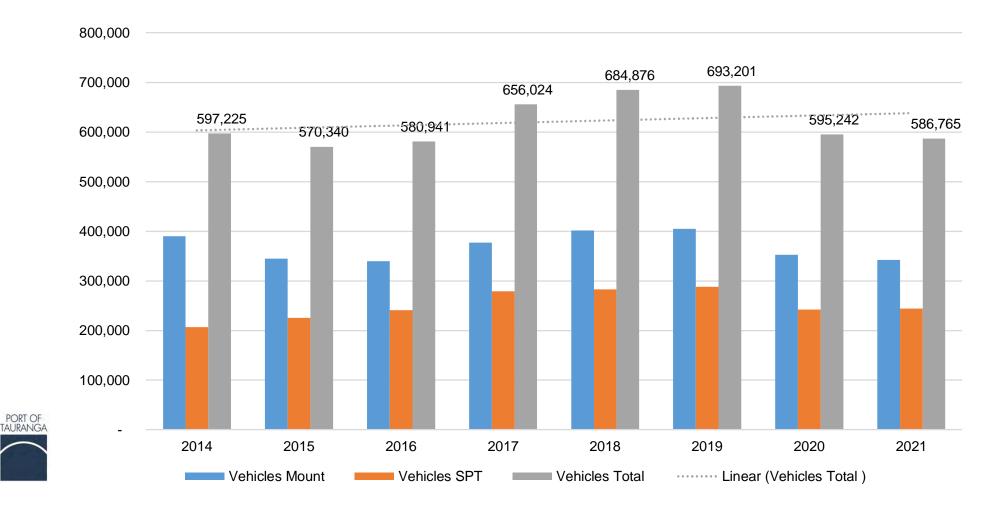






Total Vehicle Movements

Port of Tauranga 2014-2021 (calendar year)



Tauranga / Western Bay Population Growth

Population growth, 1997-2021






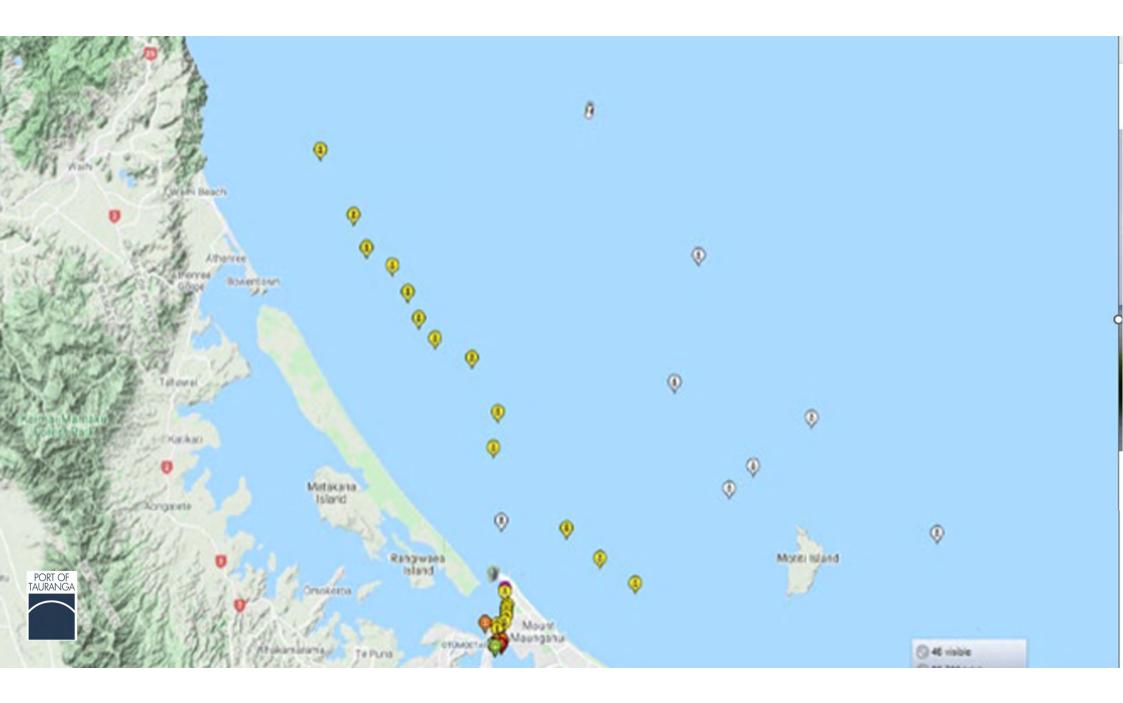



First quarter performance

- Trade down 7% compared with first quarter FY2022
- Weaker log market, kiwifruit challenges
- Container volumes up 1.8%
- Full year earnings forecast: \$115 million to \$120 million.









THANK YOU

PORT OF TAURANGA -4144

Port of Tauranga Ltd Annual Meeting

28 October 2022



Resolution 1 (a): Re-election of Mr Alastair Roderick Lawrence

Resolution 1 (b): Election of Mr Dean John Bracewell

Resolution 1 (c): Election of Mr John Brodie Stevens

Resolution 2: Remuneration of Auditor

Port of Tauranga Ltd Annual Meeting

28 October 2022

